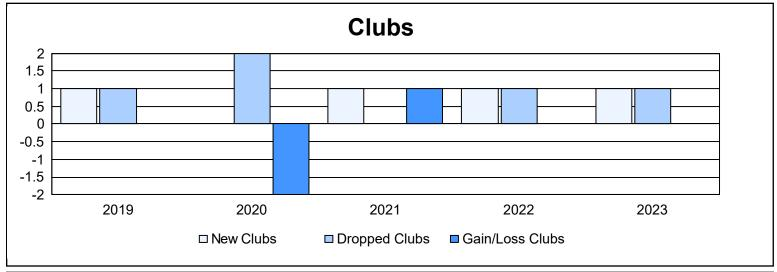
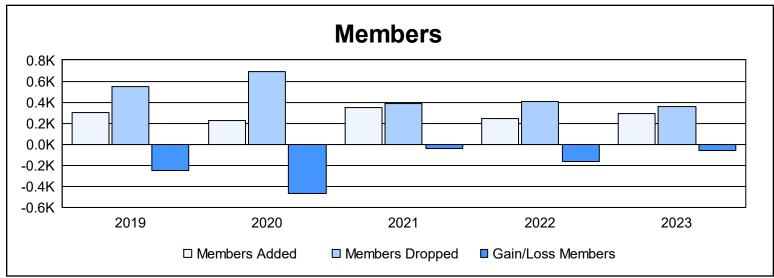
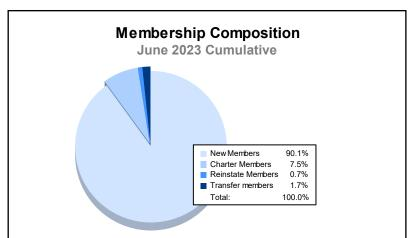
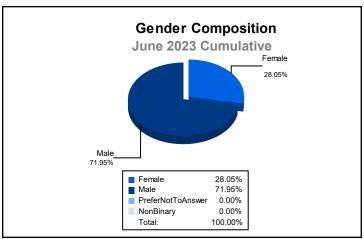
District 333 E As of June 2023 Cumulative

Year	New Clubs	Dropped Clubs	Gain/ Loss Clubs	New Members	Charter Members	Reinstate Members	Transfer Members	Total Member Added	Total Members Dropped	Gain/ Loss Members
2018-2019	1	1	0	268	25	4	1	298	546	-248
2019-2020	0	2	-2	213	2	5	3	223	688	-465
2020-2021	1	0	1	321	21	5	6	353	391	-38
2021-2022	1	1	0	212	25	4	1	242	406	-164
2022-2023	1	1	0	264	22	2	5	293	357	-64
Average	1	1	0	256	19	4	3	282	478	-196









MBR0065 Page 2 of 2 5/10/2024 0:27:48PM